

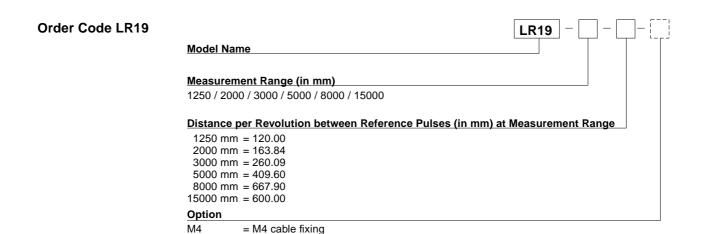


# Solid Sensor Mechanism for Incremental and Absolute Encoders

- · Protection class depends on encoder type
- Measurement Range: 0 ... 1250 mm up to 0 ... 15000 mm
- For encoders with synchro flange (mounting clamps as an accessory)
- Adapter19 (accessory) for encoders with clamping flange



Specification	Material	Aluminium, stainless steel and plastic Cable: stainless steel	
	Connector	Depends on the encoder type	
	Distance per revolution between reference pulses	See order code, tolerance ±0.04 % related to the distance per revolution	
	Linearity	Up to ±0.01 % full scale	
	Protection Class (IEC 529)	Depends on the encoder type	
	Weight	See table next page	
	Environmental		
	Immunity to Interference (EMC)	Depends on encoder	
	Temperature	Depends on encoder	



Order Code Mounting Clamps (3 pcs., for encoders with synchro flange)
Order Code Adapter 19 (see page 39, for encoders with clamping flange)

WS-EXZENTER
WS-ADAPTER19

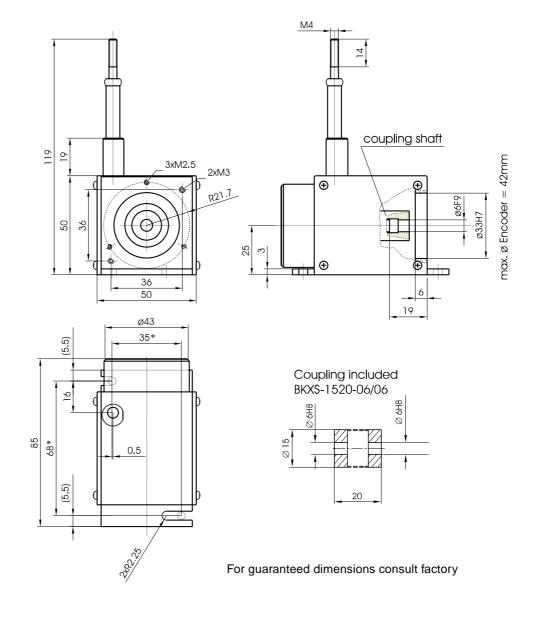
Order Example: LR19 - 5000 - 409.60 - M4

34 CAT-POS-E-2001 ASM



	Measurem	ent Range	Weight	Max. Pull-out Force	Min. Pull-in Force
Cable forces and	[mm]	[in]	[kg]	[N]	[N]
weights	1250	49.21	0.4	3.1	1.8
typical at 20 °C	2000	78.74	1.4	11.7	6.5
	3000	118.11	1.5	6.9	4.0
	5000	196.85	3.0	13.4	8.7
	8000	314.96	6.6	10.7	7.5
	15000	590.55	7.1	17.5	7.5

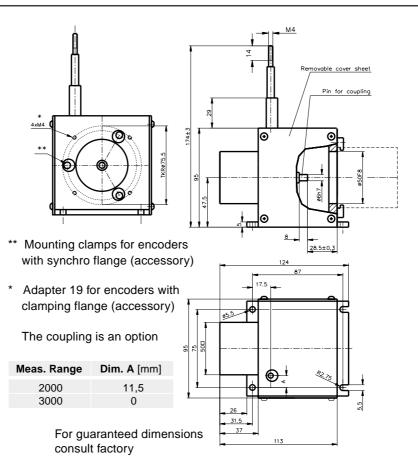
Outline Drawing LR19-1250-120,00



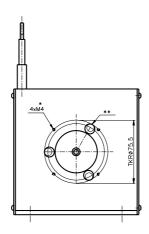
ASM CAT-POS-E-2001 35

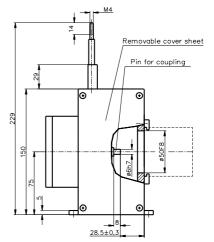


Outline Drawing LR19-2000-163,84 LR19-3000-260,09



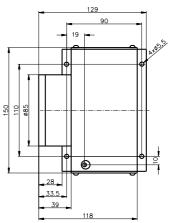
Outline Drawing LR19-5000-409,60





- \*\* Mounting clamps for encoders with synchro flange (accessory)
- \* Adapter 19 for encoders with clamping flange (accessory)

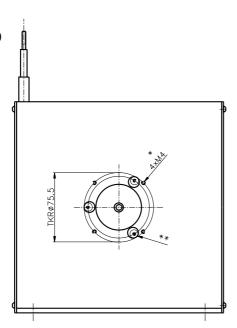
The coupling is an option



36 CAT-POS-E-2001 ASM



Outline Drawing LR19-8000-667,90



- Pin for coupling

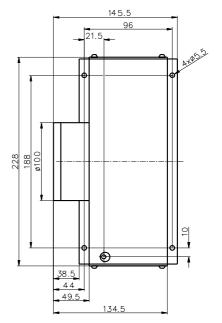
  Removable cover sheet

  202

  28.5±0,6

  Removable cover sheet
- \*\* Mounting clamps for encoders with synchro flange (accessory)
- \* Adapter 19 for encoders with clamping flange (accessory)

The coupling is an option



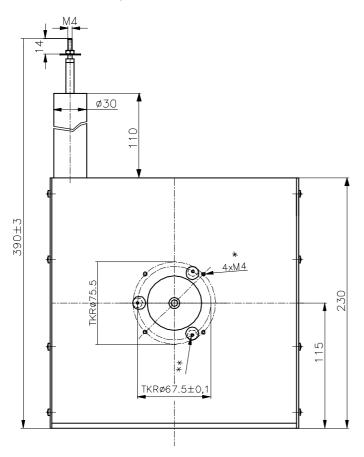
For guaranteed dimensions consult factory

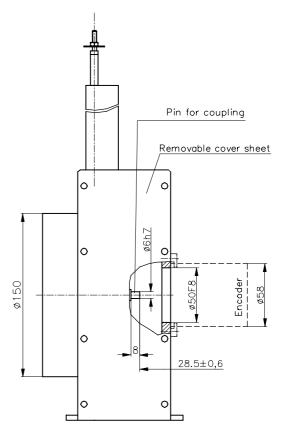
ASM CAT-POS-E-2001 37



#### **Outline Drawing**

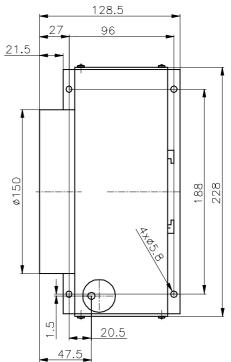
LR19-15000-600,00





- \*\* Mounting clamps for encoders with synchro flange (accessory)
- Adapter 19 for encoders with clamping flange (accessory)

The coupling is an option



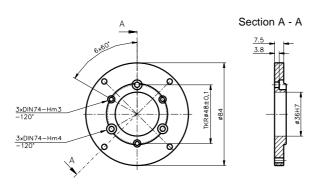
For guaranteed dimensions consult factory

38 CAT-POS-E-2001 ASM



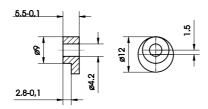
# Accessories for LR modules

# Outline Drawing Adapter 19

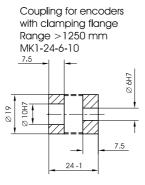


incl. 4 screws for LR mounting

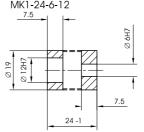
#### Outline Drawing Mounting clamps for encoders with synchro flange



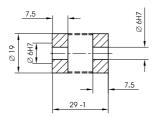
# Outline Drawings Couplings



Coupling for special encoders with clamping flange Range > 1250 mm MK1-24-6-12



Coupling for encoders with synchro flange Range > 1250 mm MK1-29-6-6



Order Code Mounting Clamps (3 pcs., for encoders with synchro flange)

Order Code Adapter 19 (for encoders with clamping flange)

Order Code Coupling (for encoders with clamping flange, range >1250 mm)

Order Code Coupling (for encoders with synchro flange, range >1250 mm)

Order Code Coupling (for special encoders with clamping flange, range >1250mm)

**WS-EXZENTER** 

WS-ADAPTER19

MK1-24-6-10

MK1-29-6-6

MK1-24-6-12

ASM CAT-POS-E-2001 39