

Metis H309 / H316 / H318

High-Speed 1-Color Radiation Pyrometers



High-Speed pyrometers for non-contact temperature measurement in short wavelength spectral range, primarily for measurements on metals and bright and shiny materials, ceramics and graphite.

- Ideally suited for temperature measurement and control in laser processes.
- Fully digital and very fast with response time <40 μs for more than 50,000 measurements per second
- Temperature ranges between 120°C and 2500°C (248°F and 4532°F)
- Highest accuracy and repeatability
- Different optics with small spot sizes from 0.4 mm available
- 10-digit matrix display for temperature and IR sensor parameters
- Push button device configuration or via software
- 2 high resolution 16 bit analog 0/4 to 20 mA outputs
- Laser targeting, color video or through lens sighting
- 3 versatile configurable inputs or outputs
- Serial RS485 high-speed interface
- Optional equipment: PID controller or fieldbus systems, analog input for external setpoint setting for PID control

Technical Data

Model	H309	H316	H318					
Temperature ranges	550 - 1200°C 600 - 1400°C 650 - 1600°C 750 - 1800°C 750 - 2000°C	250 - 800°C 300 - 900°C 350 - 1100°C 400 - 1200°C 500 - 1600°C 600 - 1800°C 700 - 2500°C	120 – 520°C 180 – 800°C					
Temp. sub ranges	Any temperature sub-range adjustable within the temperature range (minimum span 50°C)							
Spectral range	0.7–1.1 μm 1.45–1.8 μm		1.65–2.1 μm					
Detector	Silicon InGaAs InGaAs							
Response time t ₉₀	< 40 µs, adjustable up to 10 s							
Exposure time	< 20 µs							
Uncertainty $(\varepsilon = 1, t_{90} = 1s, T_A = 23^{\circ}C)$	0.5% of reading in °C + 1K							
Repeatability $(\varepsilon = 1, t_{90} = 1s, T_A = 23^{\circ}C)$	0.2% of reading in °C + 1 K							
Emissivity ε	0.050-1.200 (corresponds 5-120% in 0.1% steps)							
Transmittance	0.050–1.000 (corresponds 5–100% in 0.1% steps)							
Fill factor spot size	0.050-1.000 (corresponds 5-100% in 0.1% steps)							
Analog output signal	2 configurable analog outputs 0 or 4–20 mA, max. load: $500~\Omega$ Resolution 0.0015% of the adjusted temperature (16 Bit). Outputs can be set individually, inside or outside the measuring range.							
Serial interface	RS485 (max. 921 kBd). Resolution 0.1°C or 0.1°F							
Configurable inputs / outputs	 12-pin connector model: 3 ports, configurable as digital input or output. 17-pin connector model: 4 digital inputs, 2 digital outputs, 1 analog input Inputs (protected against reverse polarity): laser targeting light on/off, clear peak picker, trigger input for start / stop recording of measured values, load pyrometer configurations, controller start. 0-10 V analog input (only 17-pin connector models) for analog setpoint preset for PID controller. Outputs (12-pin models: max. 50 mA, protected against short circuit; 17-pin models: max. 100 mA): limit switch, exceeding the beginning of temperature range (for material recognition), device ready after self-test, device over-temperature, signal strength too low. When equipped with PID controller: controller active, control process within limits, control process finished. 							
Peak picker	Automatic hold mode or manual time settings to clear (reset)							
Display	Only 12-pin connector models: 10-digit LED display (5 mm high) for temperature or settings of IR sensor parameters. Resolution 0.1°C or 0.1°F							
Parameter settings	Push buttons on the device, serial interface, PC software <i>SensorTools</i> or via self-compiled communication program: Emissivity, transmittance, fill factor, temperature sub range, settings for peak picker, device address, baud rate, response time, selecting analog outputs 0/4–20 mA, Temperature unit °C/°F, language (English / German).							
Power requirement	24 V DC (18–30 V DC), max. 12 VA; protected against reverse polarity							
Isolation	Voltage supply, analog outputs and serial interface are galvanically isolated from each other							
Sightings (optional)	 Through lens sighting with adjustable attenuation filter for eye protection of bright targets Laser targeting light (red, λ=650 nm, P<1 mW, class II to IEC 60825-1) High dynamic color CCD camera, field of view: ca. 3.6% x 2.7% of measuring distance output signal: FBAS signal ca. 1 V_{PP}, 75 Ω, CCIR, NTSC / PAL switchable Resolution: NTSC: 720 x 480 Pixels; PAL: 720 x 576 Pixels 							
Optics (optional)	Manual focusable optics (integrated or as fiber optic version)							
Ambient temperature	Operation: 0 to 65°C (32 to 149°F), fiber optic and optics on optics side: -20 to 250°C (-4 to 482°F) Storage: -20 to 85°C (-4 to 185°F) (The camera module is deactivated at a device temperature from 55°C to prevent its overheating)							
Relative humidity	No condensing conditions							
Housing / protection class	Aluminum, IP65 to DIN 40 050 with connector							
Weight	650 g							
CE label	According to EU directives for electromagnetic immunity							

Reference Numbers

Metis H309	Specify with temperature range, 12 pin or 17 pin model, sighting method and optics
Metis H316	Specify with temperature range, 12 pin or 17 pin model, sighting method and optics
Metis H318	Specify with temperature range, 12 pin or 17 pin model, sighting method and optics

Note: SensorTools software is included in scope of delivery,

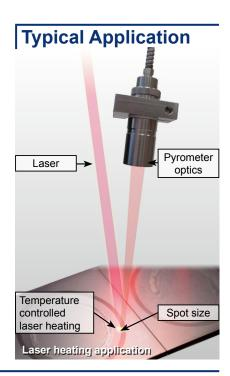
Connection cables are not included in scope of delivery and have to be ordered separately.

50,000 Measurements per Second

The H3 series is everywhere used where normal pyrometers stop. With an exposure time of only 20 µs the pyrometers measure 50,000 times per second, the response time is 40 µs (the response time or exposure time is the time it takes, until the actual temperature from the measuring object is captured from the pyrometer and converted to an output signal). This is fast enough e.g. to perform a laser power control in near real-time and respond to complex workpiece geometries.

Metis H3 pyrometers are stand alone, self contained IR thermometers with direct outputs for easy integration in nearly all application environments.

The short-wave spectral ranges of the various models are specially designed for accurate temperature measurements of metals and other bright, reflective materials.



Features



■ With Sapphire protection window (devices with integrated optics)

Proven Sighting:

- More precise laser targeting
- Enhanced view finder
- New high dynamic color camera module

Clear Device Operation:

- Large, bright 10 digit display
- All settings directly on the device
- Display of active alarm limit outputs

Two Model Versions available:

- Standard models with quick adjustable optics
- Optical fiber models for ambient temperatures up to 250°C on the optics


Fast, Accurate Outputs:

- Serial high-speed interface with 921 kBaud
- 2 high resolution 16 bit analog 0/4 to 20 mA outputs

Sighting is used to pinpoint the location of the measured target.

Devices with integrated optics: Through lens sighting, laser targeting light or color camera module

Devices with fiber optics: Laser targeting light



For devices with measuring range above 1800°C, the eyepiece can be darkened for eye protection.

Focus Laser targeting uses a red laser dot showing the center of the measuring field. At the focus point, the laser dot is the smallest and provides the sharpest image, so that the measuring distance for the smallest spot size can be easily determined.

Targeting light on / off



provide a composite video output that can be connected to a video monitor or PC with a converter. The pyrometer is aligned via a circular reticle on the TV screen and is recommended for remote observation of glowing hot targets or viewing down sight tubes. The camera provides automatic, highly dynamic adjustment of the picture brightness. Only available with optics OV09-D1/-D2 (340-3000 mm).

Intelligent Installation Possibilities

Serial RS485 Interface

Via serial interface, the pyrometer communicates with other digital devices such as a PLC, computer with free *SensorTools* software or a self-written communication software program. Measured values can be recorded and device parameters can be set directly on the device. Via RS485 long distance connections with high transmission speeds of up to 921 kbd can be realized, the devices can be addressed and can be used in bus configuration.

An interface converter RS485 to USB (accessory) allows for easy connection to a PC.

2 Analog Outputs

Each of the high-resolution analog outputs can be used for independent devices with 0/4-20 mA inputs, e.g. to connect additional temperature displays or other devices with PID controller (optional) as a control value output.

The outputs allow measuring range limits beyond the pyrometer's temperature range and allows either the limitation of the temperature range in order to increase the accuracy of the analog output even more, or to expand the temperature range to replace the pyrometer in systems that work with other temperature measurement devices with different temperature ranges.

Configurable Inputs / Outputs

12-pin device versions have 3 freely configurable digital inputs / outputs,

17-pin device versions have 4 digital inputs, 2 digital outputs and one analog input.

- Each digital output switches a low voltage output active or inactive (NC or NO, adjustable) with several selectable states (Rear panel LEDs indicate the switching state):
 - Limit switch for decreasing or exceeding a certain temperature threshold
 - Material detection (exceeding the beginning of temperature range)
 - Device state (device is ready for operation)
 - · Over temperature, if the maximum allowed device temperature is exceeded
 - Signal strength is too low
 - · Devices with PID controller: Controller active
 - · Devices with PID controller: Control within defined setpoint limits
 - · Devices with PID controller: Controlling finished successful, hold time finished
- Each digital input can be connected to an external contact closure and configured for a function:
 - Laser targeting light on and off
 - Manually delete (reset) of maximum value storage
 - Start / stop recording of measured values via the SensorTools software
 - Up to 7 pyrometer configurations (devices with PID controller also control parameters) can be saved and retrieved
 - · Devices with PID controller: Start the control process on the device and the recording of the control process in the software
- Using the analog input (available soon and to install via firmware update) a current can be fed for
 - 17-pin devices with PID controller: 0–10 V analog specification of setpoint value

Comprehensive Settings

Material Properties

The entry options for material settings have been simplified:

- Emissivity: Each material has a max. emissivity of 1.00 which can be set, an adjustment up to 1.20 can be used. The emissivity adjustment above 1.00 allows for temperature corrections due to higher background reflection.
- Transmittance: For measurements through windows signal losses occur by transmission of the window. This value is included with each window and can be entered easily.
- Fill factor measurement field: Measuring on cold background, the measurement object can be smaller than the spot size. At this point you can enter how many percent the pyrometer's spot size is filled.

Maximum Value Storage (Peak Picker)

The maximum value storage is a useful feature when the measured object appears only briefly in the pyrometer's field of view, or to capture peak temperatures while measuring a series of objects. The hottest value of the measured object is stored and disregards temperature valleys, e.g. steel surfaces with scale in hot rolling mill application. The maximum value can be reset automatically or manually or by a selectable clear time.

Equipment Versions

- Pyrometers with integrated **PID controller** measure the temperature and thus control a given temperature level. The setpoint value is set to an analog output, the second analog output e.g. can be used to output the actual value.
- Fieldbus systems Profinet or Profibus.

17-pin Device Design

The 17-pin version omitted the display and the settings keys, all parameters will be changed via PC.

4 digital inputs, 2 analog outputs, integrated PID controller, analog input for analog specification of the setpoint value.



Device Designs / Optics

The following tables show the optical data of the different device types. For reliable measurement the measurement object should be at least as large as the spot size.

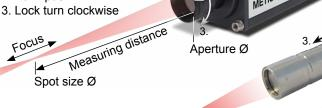
Values in the optics tables illustrate the focused measuring distances and respective spot sizes. The spot size diameter for distances not given in the table can be interpolated.

The pyrometer can be used at distances other than its' focal distance, however the spot size is generally larger and therefore the target size must be larger.

Focusable optics can be continuously adjusted within the minimum and maximum specified measurement distance, providing the smallest possible spot size diameter at that focus distance.

The pyrometer must be properly aligned to the measurement object to detect the temperature correctly. In the focus point of the lens (focal distance) the spot size diameter is smallest. Measurements out of the focus distance are also possible (in front of or behind the focus distance) to determine the average temperature of a bigger spot.


- 1. Turn counterclockwise
- 2. Pull / push in



Focusable Optics with laser targeting light or view finder

	Optics	Measuring	Spot size M [mm]		Aperture Ø
SEMERN SIMERN		distance a [mm]	H309 all ranges H316 400–1200°C 500–1600°C 600–1800°C 700–2500°C H318 180–800°C	H316 250– 800°C 300– 900°C 350–1100°C H318 120– 520°C	D [mm]
TIS H3	OM09-A0	130 mm	0.4 mm	0.6 mm	16 mm (FSC≤1400°C) 8 mm (FSC>1400°C)
		160 mm	0.5 mm	0.8 mm	
		200 mm	0.65 mm	1.1 mm	
	OM09-B0	190 mm	0.5 mm	0.8 mm	16 mm (FSC≤1400°C) 8 mm (FSC>1400°C)
		300 mm	0.9 mm	1.4 mm	
		420 mm	1.3 mm	2 mm	
	OM09-C0	340 mm	0.8 mm	1.3 mm	16 mm (FSC≤1400°C) 8 mm (FSC>1400°C)
		1000 mm	2.9 mm	4.5 mm	
		4000 mm	13 mm	18 mm	

Focusable Optics with color camera module



6 mm

Fiber Ø 0.2 mm

10.9 mm

Fiber Ø 0.4 mm

600 mm

SensorTools Software

- Measurement display
- Measured value recording
- Processing the results
- Display devices inside temperature
- Changing pyrometer parameters

SensorTools v1.08.10 T: 439,6 °C Setpoint: 825,0 °C DT: 22 °C Setpoint: 825,0 °C Setpoint: 8

Program functions:

- Change pyrometer parameters
- Playback of recorded data
- Adapted graphics mode to computer performance
- Export measured values in csv files
- Record interval setting for acceptable data size.
- Back time recording of measured values after control pulse
- Laser targeting light switching on and off / configuring the camera display
- External start and stop of the recording measured values (via control input on the pyrometer)
- Create a service file with settings for remote diagnostics

Recommended Accessories (Excerpt)

HA20 Ball and socket swivel mount for sensor alignment

HA10 Mounting bracket

HA14 / HA15 Adjustable mounting bracket for fiber optics OL25 / OL12

KG10 Aluminum water cooling housing

KG20 Aluminum cooling plate

BL10 / BL11 Air purge for devices with motor focus / manually focusable optics

BL13 / BL14 Air purge for fiber optics OL12 / OL25

AL11 / AL43 Connection cable (available in 5 m steps) with 12-pin right angle connector / straight connector AS51 / AS53 Connection cable (available in 5 m steps) with 17-pin right angle connector / straight connector

AV11 / AV43 Connection cable, interface converter RS485<=>USB with 12-pin right angle connector / straight connector AS61 / AS63 Connection cable, interface converter RS485<=>USB with 17-pin right angle connector / straight connector

AK50 Connection cable for camera module (Limosa-plug <=> Cinch-plug, available in 5 m steps)

IF0000 LED digital indicator for remote adjustment of IR sensor parameters Regulus RD / RF PID program controller as bench top model / for panel mounting

Dimensions in mm

Manual focusable optics, version with 12-pin connector

Version with 17-pin connector

Fiber optic devices, focusable optics

OL12: Optics 12 mm

Sensortherm reserves the right to make changes in scope of technical progress or further developments.

Sensortherm-Datasheet_Metis_H309_H316_H318 (May 28, 2015)

Sensortherm GmbH

Infrared Temperature Measurement and Control

Hauptstr. 123 • D-65843 Sulzbach/Ts. Phone.: +49 6196 64065-80 • Fax: -89

www.sensortherm.com • info@sensortherm.com



OL25: Optics 25 mm

